## STATE STREET GLOBAL ADVISORS

### **Key Investor Information**

This document provides you with key investor information about this fund. It is not marketing material. The information is required by law to help you understand the nature and the risks of investing in this fund. You are advised to read it so you can make an informed decision about whether to invest. Terms not defined herein are as defined in the Prospectus.

## SPDR MSCI World Health Care UCITS ETF (the "Fund"), a sub-fund of

SSGA SPDR ETFs Europe II plc. This Fund is managed by State Street Global Advisors Europe Limited, part of the State Street Corporation.

Share Class: Acc (ISIN IE00BYTRRB94)

#### **Objectives and Investment Policy**

Investment Objective The objective of the Fund is to track the performance of companies in the health care sector, across developed markets globally.

**Investment Policy** The Fund seeks to track the performance of the MSCI World Health Care 35/20 Capped Index (the "Index") as closely as possible.

The Fund is an index tracking fund (also known as a passively managed fund).

The Fund invests primarily in securities included in the Index. These securities include equity securities issued by companies globally, which have been classified as falling within the health care sector, in line with the Global Industry Classification Standard (GICS).

Although the Index is generally well diversified, because of the market it reflects it may, depending on market conditions, contain constituents issued by the same body that may represent more than 10% of the Index. In order for the Fund to track the Index accurately, the Fund will make use of the increased diversification limits available under Regulation 71 of the UCITS Regulations. These limits permit the Fund to hold positions in individual constituents of the Index issued by the same body of up to 20%.

The Fund seeks to hold all the securities of the Index with the approximate weightings as in that Index. The Fund will use a replication strategy to create a near mirror-image of the Index. In limited circumstances the Fund may purchase securities that are not included in the Index.

The Fund may use financial derivative instruments (that is, financial contracts whose prices are dependent on one or more underlying assets) in order to manage the portfolio efficiently.

Save in exceptional circumstances, the Fund will generally only issue and redeem shares to certain institutional investors. However, shares of the Fund

may be purchased or sold through brokers on one or more stock exchanges. The Fund trades on these stock exchanges at market prices which may fluctuate throughout the day. Market prices may be greater or less than the daily net asset value of the Fund.

The Fund's maximum exposure to securities lending as a percentage of its Net Asset Value will not exceed 40%.

Shareholders may redeem shares on any UK business day (other than days on which relevant financial markets are closed for business and/or the day preceding any such day provided that a list of such closed market days will be published for the Fund on **www.ssga.com**); and any other day at the Directors' discretion (acting reasonably) provided Shareholders are notified in advance of any such days.

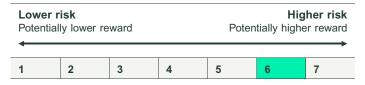
Any income earned by the Fund will be retained and reflected in an increase in the value of the shares.

The Shares of the USD Class are issued in U.S. Dollar.

Please refer to the Prospectus for more information.

Index Source: The funds or securities referred to herein are not sponsored, endorsed, or promoted by MSCI, and MSCI bears no liability with respect to any such funds or securities or any index on which such funds or securities are based. The prospectus and supplement contains a more detailed description of the limited relationship MSCI has with State Street Bank and Trust Company, through SSGA, and related funds, as well as additional disclaimers that apply to the MSCI indexes. The MSCI indexes are the exclusive property of MSCI and may not be reproduced or extracted and used for any other purpose without MSCI's consent. The MSCI indexes are provided without any warranties of any kind.

#### Risk and Reward Profile



**Risk Disclaimer** The risk category above is not a measure of capital loss or gains but of how significant the rises and falls in the Fund's return have been historically.

For example a fund whose return has experienced significant rises and falls will be in a higher risk category, whereas a fund whose return has experienced less significant rises and falls will be in a lower risk category.

The lowest category (i.e., category 1) does not mean that a fund is a risk free investment.

As the Fund's risk category has been calculated using historical simulated proxy data, it may not be a reliable indication of the Fund's future risk profile.

The Fund's risk category shown is not guaranteed and may change in the future.

Why is this Fund in this category? The Fund is in risk category 6 as its return has experienced very high rises and falls historically.

The following are material risks relevant to the Fund which are not adequately captured by the risk category.

**Concentration Risk:** When the Fund focuses its investments in a particular way, the issues affecting the investments will have a greater effect than if the Fund was more diversified. This concentration may also limit the Fund's liquidity.

**Index Tracking Risk:** The Fund's performance may not exactly track the Index. This can result from market fluctuations, changes in the composition of the Index, transaction costs, the costs of making changes to the Fund's portfolio and other Fund expenses.

Liquidity Risk & ETF Liquidity Risk: Lack of a ready market or resale restrictions may limit the Fund's ability to sell a security at an advantageous time or price or at all. Illiquid securities may trade at a discount and may affect the ability to meet redemptions on a timely basis. Where the Fund invests in illiquid securities or does not trade in large volumes, the bid offer spreads may widen, the Fund may be exposed to increased valuation risk and reduced ability to trade. Shares in the Fund may also trade at prices materially different to the last available NAV.

Please refer to the Prospectus for full details about the risks associated with this Fund.

# STATE STREET GLOBAL ADVISORS

### **Key Investor Information**

#### Charges

The charges you pay are used to pay the cost of running the Fund, including the costs of marketing and distributing it. These charges reduce the potential growth of your investment.

#### One-off charges taken before or after you invest

Entry charge	none
Exit charge	none

This is the maximum that might be taken out of your money before it is invested (entry charge) or before the proceeds of your investment are paid out (exit charge).

#### Charges taken from the Fund over a year

Ongoii	ng charg	ge			0.30%		

#### Charges taken from the Fund under certain specific conditions

Performance fee	none

The entry and exit charges shown are maximum figures. In some cases, you might pay less – you can find this out from your financial advisor or distributor.

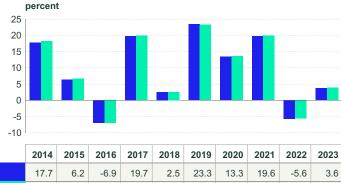
Entry and exit charges are not applicable to investors buying/selling shares of the Fund on stock exchanges, but these investors will do so at market prices and may be subject to broker fees and/or other charges.

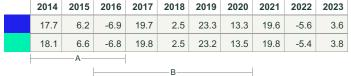
The ongoing charges figure shown here is based on expenses for the year ending December 2023. It excludes:

 Portfolio transaction costs, except in the case of an entry/exit charge paid by the Fund when buying or selling units in another fund

For more information about charges please refer to the "Fees and Expenses" section of the prospectus and the Fund supplement.

#### **Past Performance**





- SPDR MSCI World Health Care UCITS ETF (IE00BYTRRB94)
  MSCI World Health Care Capped 35/20 Index (USD)
- A Performance returns prior to May 2016 reflects the past performance of SSgA Health Care Index Equity Fund I USD Shares which was merged into the Fund on 29 April 2016.
- B The past performance displayed relates to the MSCI World Health Care Index (the previous index the Fund tracked from 16 April 2016 up to 30th November 2020).

Past performance is not a guide to future results.

The past performance shown here takes account of all charges and costs. The entry/exit charges are excluded from the calculation of past performance.

The Fund was launched in April 2016 following the merger by absorption of MSCI World Health Care Index which had an equivalent and comparable investment policy and risk profile.

Past performance has been calculated in U.S. Dollar and is expressed as a percentage change in the Fund's net asset value at each year end.

The Index of the Fund changed from the MSCI World Health Care Index to the MSCI World Health Care 35/20 Capped Index on 30th November 2020.

#### **Practical Information**

Depositary State Street Custodial Services (Ireland) Limited.

Further Information Copies of the prospectus, its supplements, details of the Fund's portfolio and the latest annual and semi-annual reports prepared for SSGA SPDR ETFs Europe II plc may be obtained, free of charge, from the Administrator or online at www.ssga.com. These documents are available in English.

Remuneration Policy Details of the up to date remuneration policy of SSGA SPDR ETFs Europe II plc are available from www.ssga.com. Paper copies are available free of charge on request.

**Net Asset Valuation Publication** The net asset value and indicative net asset value per share is available at **www.ssga.com** and at the registered office of the company. Additionally the indicative net asset value is available via Bloomberg, Telekurs and Reuters terminals.

Tax Legislation The Fund is subject to the tax laws and regulations of Ireland. Depending on your own country of residence this might have an

impact on your investments. For further details, you should consult a tax advisor.

**Liability Statement** State Street Global Advisors Europe Limited may be held liable for any statement contained in this document that is misleading, inaccurate or inconsistent with the relevant parts of the Prospectus.

Switching between Sub-Funds Shareholders have no specific right to convert shares of the Fund into shares of another sub-fund of SSGA SPDR ETFs Europe II plc. Conversion can only be effected by the investor selling/ redeeming the shares of the Fund and buying/subscribing shares of another sub-fund of SSGA SPDR ETFs Europe II plc. Detailed information on how to switch between sub-funds is provided in the "Purchase and Sale Information - Conversions" section of the prospectus.

Segregation of Assets and Liabilities SSGA SPDR ETFs Europe II plc has segregated liability between its sub-funds. As a consequence, the assets of the Fund should not be available to pay the debts of any other sub-fund of SSGA SPDR ETFs Europe II plc.